

Overview

Claims by County

Initial Claims

Continued Claims

Trust Fund

Contributions

Unemployment Insurance Weekly Review							
Regular Program	This Week	Last Week	Year Ago	Percent Change			
	May 02, 2020	April 25, 2020	May 4, 2019	Over-the- Week	Over-the- Year		
Initial Claims	16,416	27,663	2,054	-40.7%	699.2%		
Call Center	2,869	8,218	1,356	-65.1%	111.6%		
Internet	13,547	19,445	698	-30.3%	1840.8%		
Continued Claims	117,555	111,128	7,423	5.8%	1483.7%		
Total Payments	\$99,702,919	\$41,438,276	\$2,169,765	140.6%	4495.1%		
Regular Unemployment Payments	\$36,353,917	\$35,503,241	\$2,169,765	2.4%	1575.5%		
Federal Pandemic Unemployment Payments	\$63,349,002	\$5,935,035	N/A	967.4%	N/A		
Weeks Compensated	103,486	99,503	5,766	4.0%	1694.8%		
Final Payments	310	359	258	-13.6%	20.2%		
Individuals Receiving Payments	92,171	87,147	5,328	5.8%	1629.9%		
Average Weekly Benefit Amount	\$351.29	\$356.81	\$376.30	-1.5%	-6.6%		
U.I. Trust Fund Balance (Millions)	\$966.1	\$897.5	\$934.1	7.6%	3.4%		

Weekly Review Archive

Kansas Labor Information Center



Overview

Claims by County

Initial Claims

Continued Claims

Trust Fund

Contributions

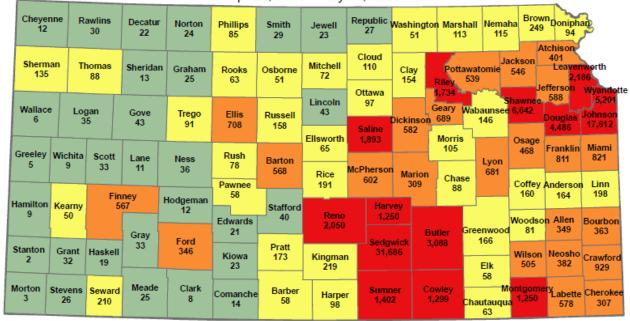
Claims by County




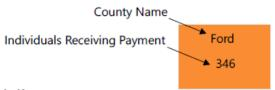


Unique* Individual Claimants Receiving Payment, by County of Residence

Apr 26, 2020 - May 02, 2020







*Data represents the number of individual claimants living in Kansas receiving regular UI payment, including those on workshare.

Claimants residing outside of Kansas are not included.

Created: 05/05/20



Overview

Claims by County

Initial Claims

Continued Claims

Trust Fund

Contributions

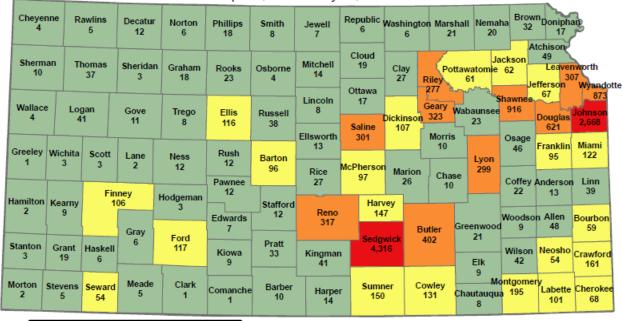
Claims by County






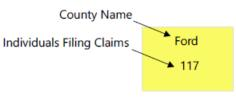
Initial Claims Filed, by County of Residence

Apr 26, 2020 - May 02, 2020





*Data represents the number of initial claims for claimants living in Kansas, including those on workshare. Claimants residing outside of Kansas are not included.



Created: 05/05/20



Overview

Claims by County

Graph

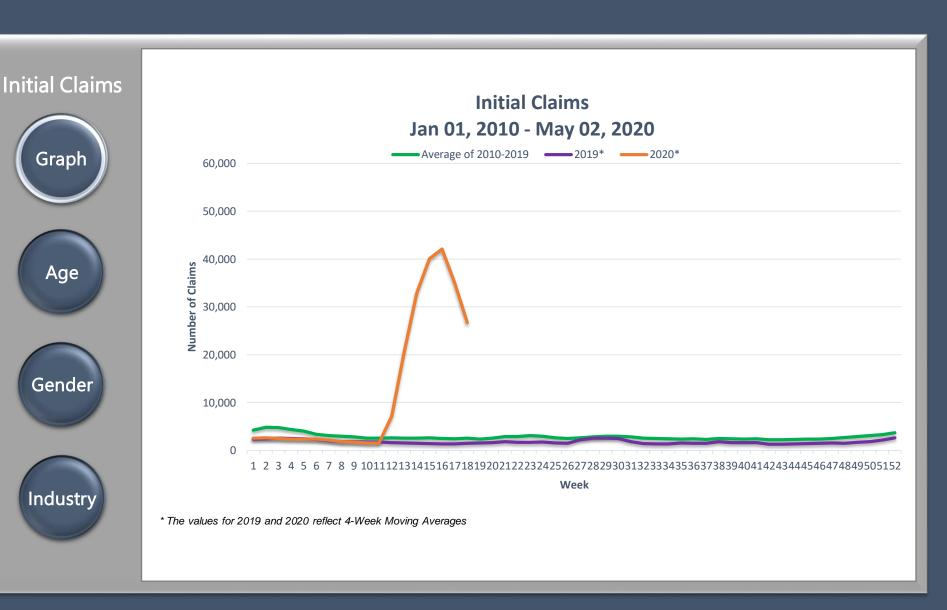
Age

Gender

Initial Claims

Continued Claims

Trust Fund





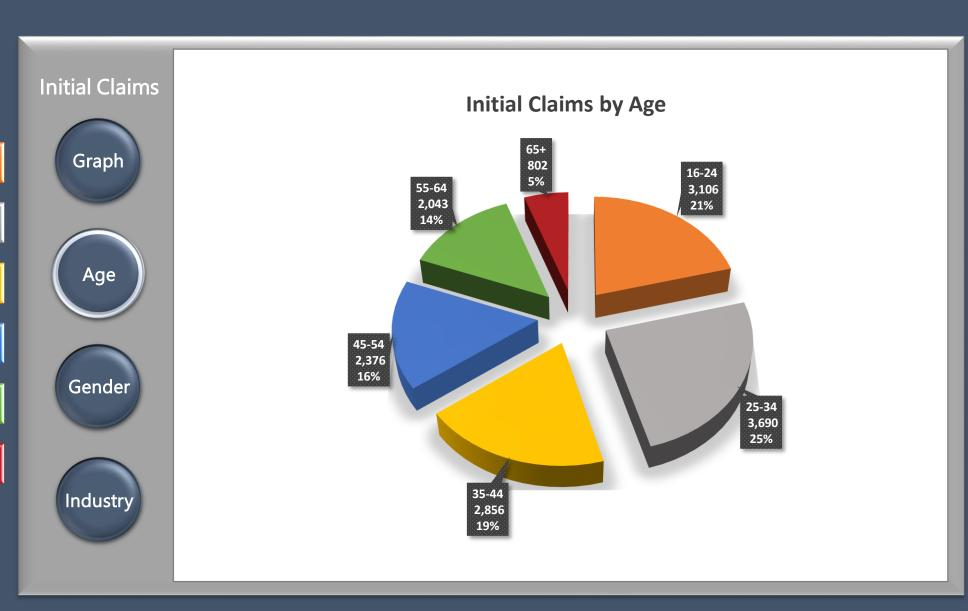
Overview

Claims by County

Initial Claims

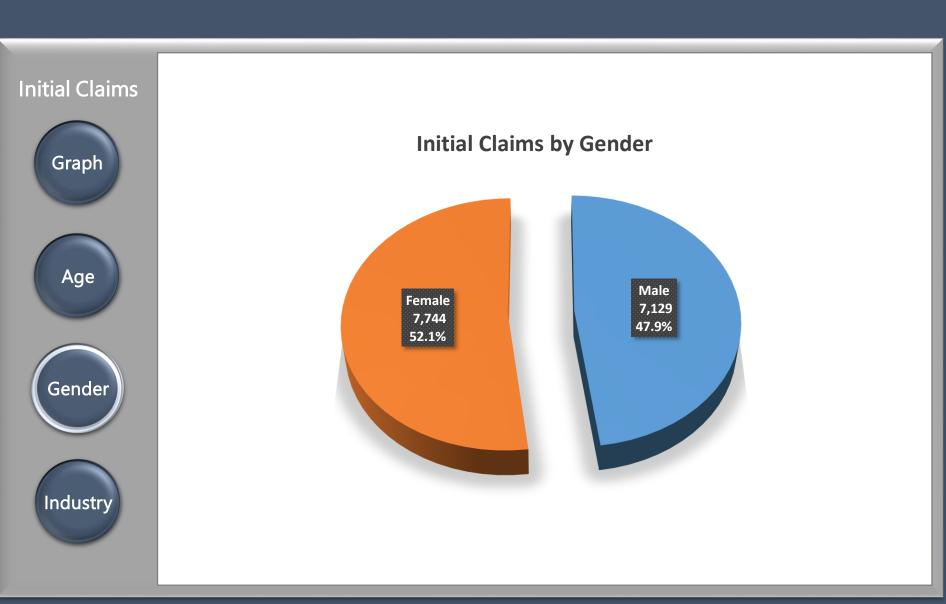
Continued Claims

Trust Fund





Overview Claims by County Initial Claims Continued Claims **Trust Fund** Contributions





Overview

Claims by County

Initial Claims

Continued Claims

Trust Fund

Contributions

Initial Claims









Initial Claims	by Industry
May 02,	2020

Industry Title	Initial Claims	Percent of Total Initial Claims
Manufacturing	2,670	18.0%
Health Care and Social Assistance	1,932	13.0%
Accommodation and Food Services	1,822	12.3%
Retail Trade	1,639	11.0%
Administrative and Waste Services	1,315	8.8%
Other Services (except Public Administration)	977	6.6%
Transportation and Warehousing	789	5.3%
Construction	621	4.2%
Professional, Scientific, and Technical Services	607	4.1%
Wholesale Trade	480	3.2%
Educational Services	468	3.1%
Arts, Entertainment and Recreation	350	2.4%
Public Administration	347	2.3%
Real Estate and Rental and Leasing	315	2.1%
Information	187	1.3%
Finance and Insurance	160	1.1%
Mining	109	0.7%
Agriculture	48	0.3%
Management of Companies and Enterprises	25	0.2%
Utilities	12	0.1%



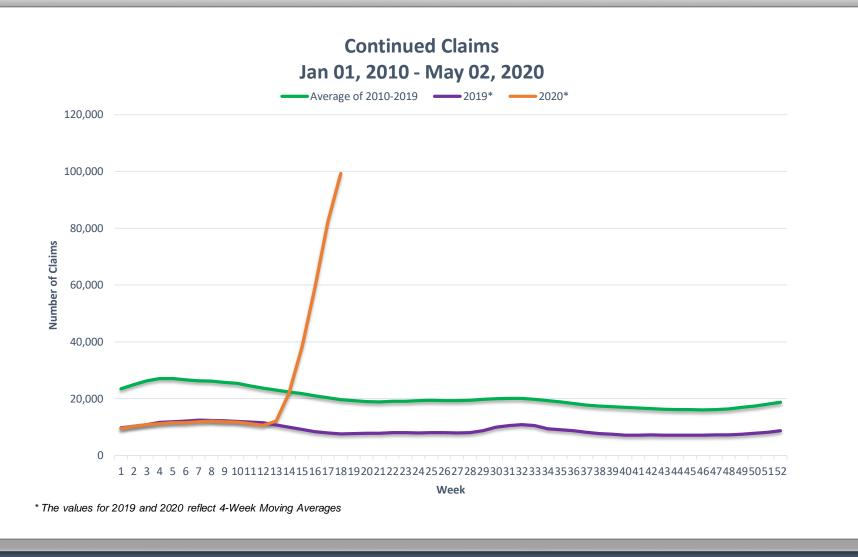
Overview

Claims by County

Initial Claims

Continued Claims

Trust Fund





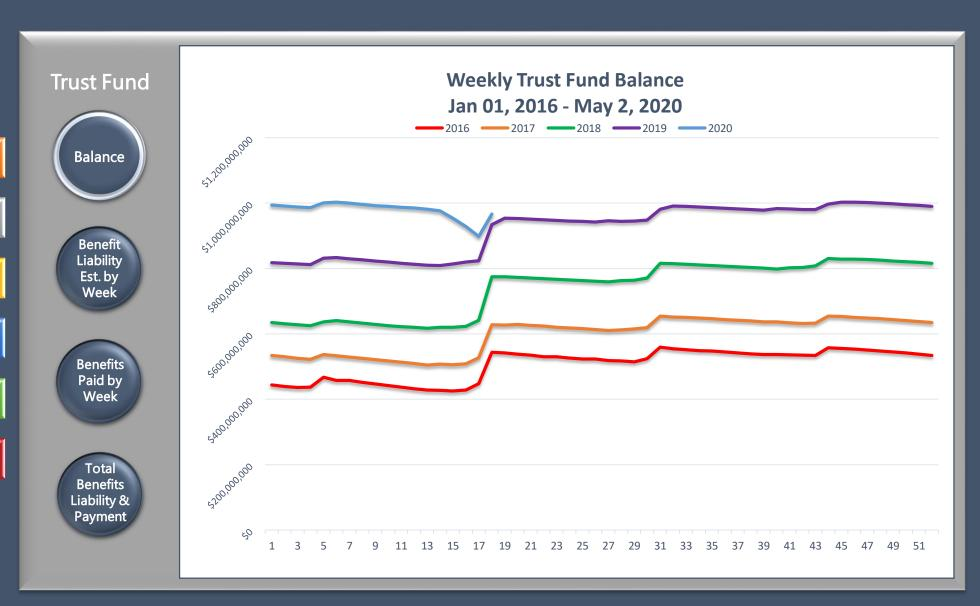
Overview

Claims by County

Initial Claims

Continued Claims

Trust Fund





Overview

Claims by County

Initial Claims

Continued Claims

Trust Fund

Contributions

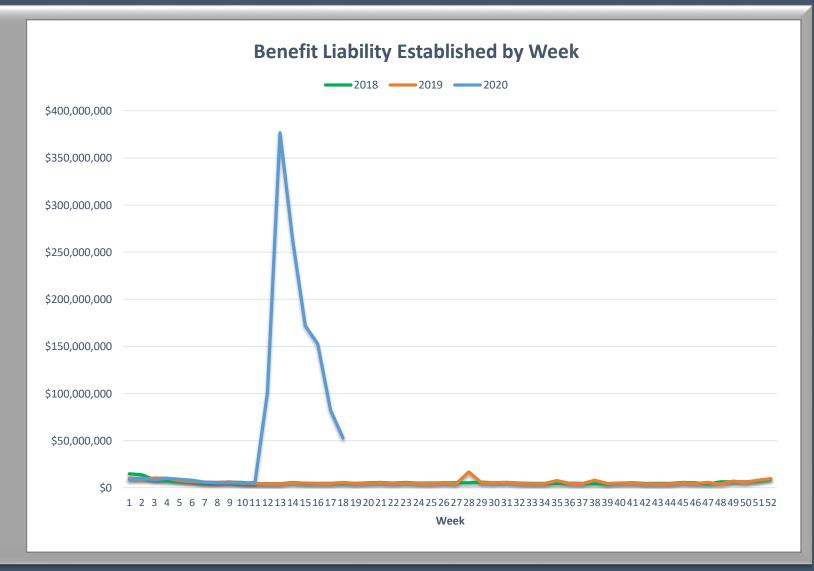


Balance

Benefit Liability Est. by Week

Benefits Paid by Week

Total Benefits Liability & Payment





Overview

Claims by County

Initial Claims

Continued Claims

Trust Fund

Contributions

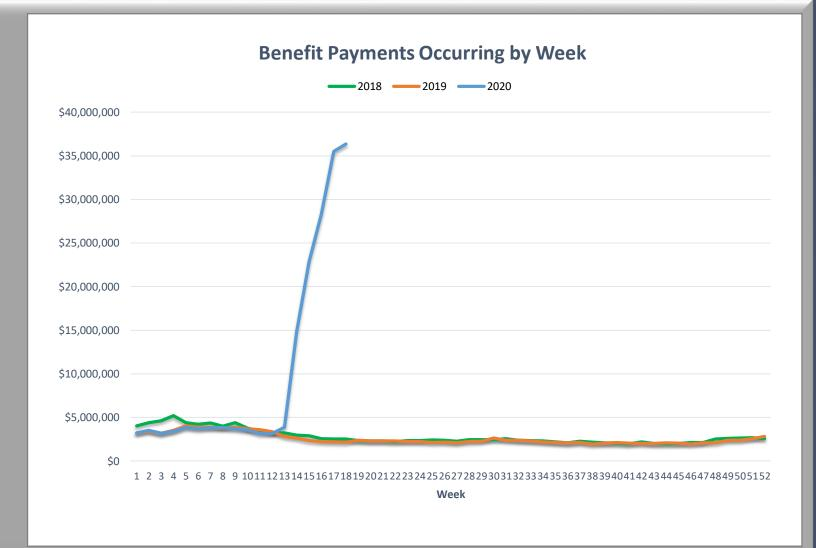


Balance

Benefit Liability Est. by Week

Benefits Paid by Week

Total Benefits Liability & Payment





Overview

Claims by County

Initial Claims

Continued Claims

Trust Fund

Contributions

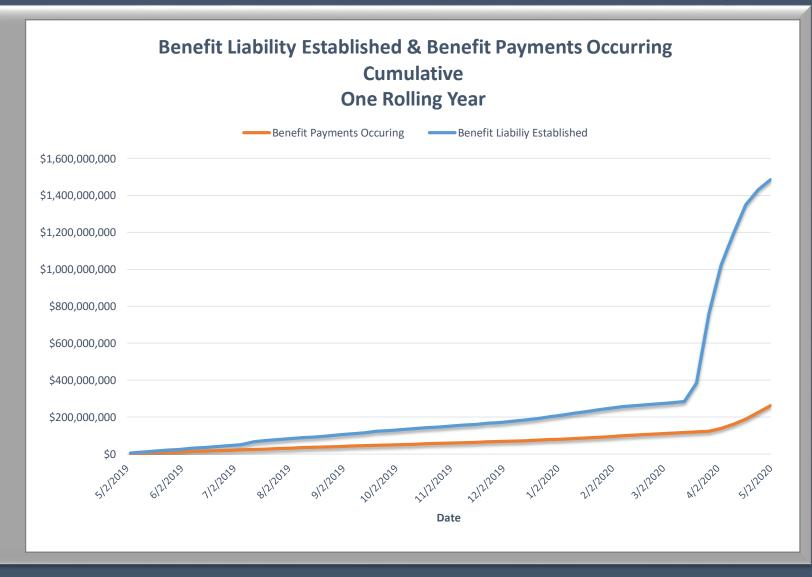


Balance

Benefit Liability Est. by Week

Benefits Paid by Week

Total Benefits Liability & Payment





Overview

Claims by County

Initial Claims

Continued Claims

Trust Fund

Contributions

Contributions







Contributions Current Week & Month-To-Date





Overview

Claims by County

Initial Claims

Continued Claims

Trust Fund

Contributions

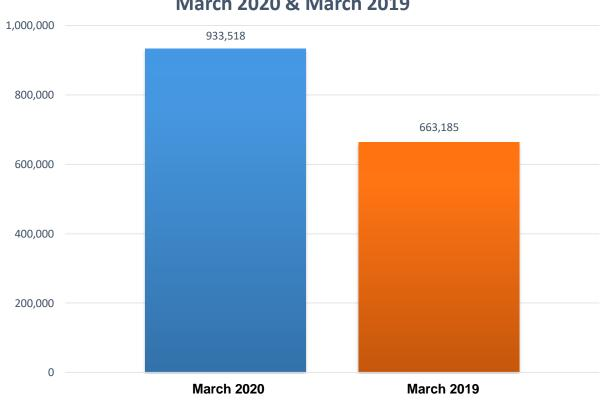








Contributions March 2020 & March 2019





Overview

Claims by County

Initial Claims

Continued Claims

Trust Fund

